

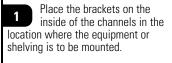

SH-D19-01 Double-Sided Shelf









2 Secure the brackets to the rack using the #12x24 screws provided in the rear channel mounting holes only. Note: Four screws are provided for each bracket - two for the front and two for the rear.



3 Using the #12x24 screws provided, mount the shelf to the inside portion of the bracket.



Global Headquarters

Watertown, Connecticut USA Tel: (1) 866-548-5814

